# 32-BRIGHTSTONE C8



## LED DOWNLIGHT





**Housing** Cold forging heat sink in Gr1070 aluminum and die-

cast aluminum trim

Diffuser Clear acrylic

Reflector Aluminum reflector

Light Source COB LED

Benefits - High brightness, very high lux values

- Easy to install

- Uniformity in lighting

- Wide coverage area

 Available in round and square type



#### DESCRIPTION

LED recessed downlights for effecient lighting solutions with high luminous efficiency and lasts longer than their traditional counterparts. LED recessed downlights add sleek and elegant appeal to indoor design that offers high flexibility to direct soft and uniform lighting in diverse ways.

## APPLICATION

Commonly used in corridors, washrooms, living rooms, shopping stores and areas with low ceilings.

## SPECIFICATION

|                                | 32-BRIGHTSTONE<br>C800 |         |         | 32-BRIGHTSTONE<br>C815 |         |         | 32-BRIGHTSTONE<br>C840 |         |         |
|--------------------------------|------------------------|---------|---------|------------------------|---------|---------|------------------------|---------|---------|
|                                | 20W                    | 25W     | 30W     | 20W                    | 25W     | 30W     | 20W                    | 25W     | 30W     |
|                                |                        |         |         |                        |         |         |                        |         |         |
| LED Chip                       | Philips                |         |         | Philips                |         |         | Philips                |         |         |
| LED Driver                     | Philips                |         |         | Philips                |         |         | Philips                |         |         |
| Wattage                        | 20W                    | 25W     | 30W     | 20W                    | 25W     | 30W     | 20W                    | 25W     | 30W     |
| Lumen@Source*                  | 2600 lm                | 3250 lm | 3900 lm | 2600 lm                | 3250 lm | 3900 lm | 2600 lm                | 3250 lm | 3900 lm |
| Beam Angle                     | 85°                    |         |         | 85°                    |         |         | 85°                    |         |         |
| CCT**                          | 3000K / 4000K / 6500K  |         |         | 3000K / 4000K / 6500K  |         |         | 3000K / 4000K / 6500K  |         |         |
| CRI (Ra)                       | >80 and 3 SDCM         |         |         | >80 and 3 SDCM         |         |         | >80 and 3 SDCM         |         |         |
| LED Life                       | 50,000 hrs / L70       |         |         | 50,000 hrs / L70       |         |         | 50,000 hrs / L70       |         |         |
| Working Ambient<br>Temperature | 50°C                   |         |         | 50°C                   |         |         | 50°C                   |         |         |

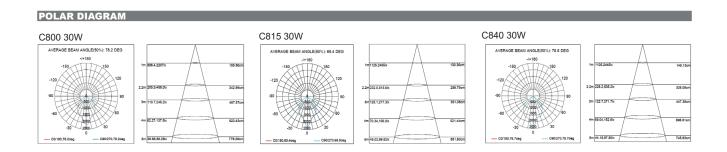
\*Luminous Flux tolerance ±5% / \*\*CCT Tolerance ±5%

Data is subject to change without notice.



# 32-BRIGHTSTONE C8

## LED DOWNLIGHT



## ADDITIONAL OPTIONS

DALI Digital Dimming

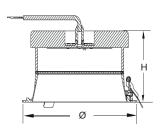
EL3 Emergency Kit - 3 hrs

Trim Options:

Chrome

Black

## SCHEMATIC

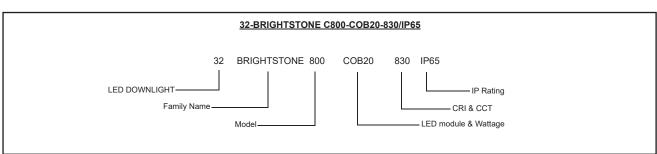


| ORDERING CODE        | Ø   | Н   | cut-out<br>Ø |  |
|----------------------|-----|-----|--------------|--|
|                      |     |     |              |  |
| 32-BRIGHTSTONE C800  | 212 | 62  | 197          |  |
| 32-BRIGHTSTONE C815  | 212 | 75  | 197          |  |
| 32-BRIGHTSTONE C840  | 212 | 100 | 197          |  |
| Dimensions are in mm |     |     |              |  |

#### ORDERING GUIDE

| 32-BRIGHTSTONE C800-COB20 | 830 | 840 | 865 | 20W |
|---------------------------|-----|-----|-----|-----|
| 32-BRIGHTSTONE C800-COB25 | 830 | 840 | 865 | 25W |
| 32-BRIGHTSTONE C800-COB30 | 830 | 840 | 865 | 30W |
| 32-BRIGHTSTONE C815-COB20 | 830 | 840 | 865 | 20W |
| 32-BRIGHTSTONE C815-COB25 | 830 | 840 | 865 | 25W |
| 32-BRIGHTSTONE C815-COB30 | 830 | 840 | 865 | 30W |
| 32-BRIGHTSTONE C840-COB20 | 830 | 840 | 865 | 20W |
| 32-BRIGHTSTONE C840-COB25 | 830 | 840 | 865 | 25W |
| 32-BRIGHTSTONE C840-COB30 | 830 | 840 | 865 | 30W |

## ORDERING EXAMPLE



LED DOWNLIGHT BRIGHTSTONE C800-COB20-830/IP65